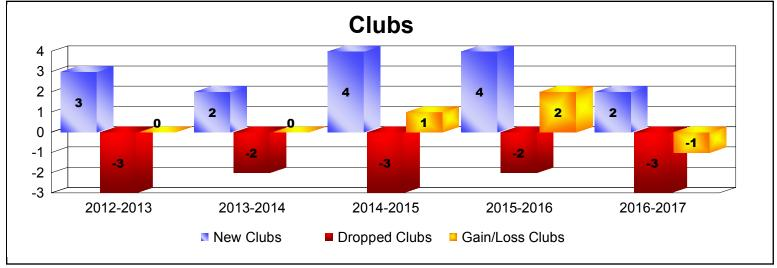
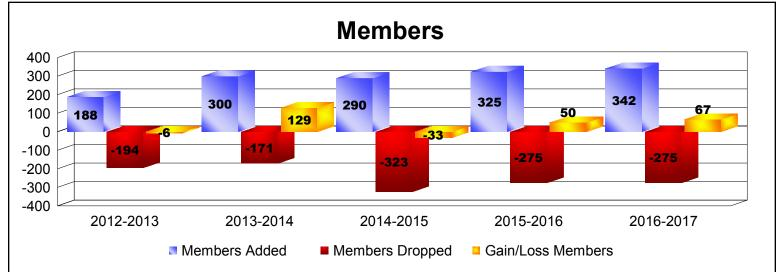
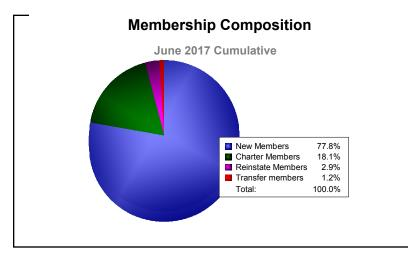
District B 2

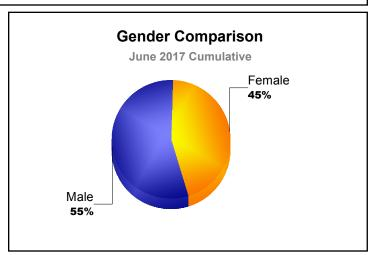
As of June 2017 Cumulative

Year	New Clubs	Dropped Clubs	Gain/ Loss Clubs	New Members	Charter Members	Reinstate Members	Transfer Members	Total Member Added	Total Members Dropped	Gain/ Loss Members
2012-2013	3	-3	0	73	92	22	1	188	-194	-6
2013-2014	2	-2	0	230	52	17	1	300	-171	129
2014-2015	4	-3	1	188	92	4	6	290	-323	-33
2015-2016	4	-2	2	208	107	7	3	325	-275	50
2016-2017	2	-3	-1	266	62	10	4	342	-275	67
Average	3	-3	0	193	81	12	3	289	-248	41









MBR0065 Page 1 of 1 7/21/2017 12:53:05PM